Value Partners Fund Series Value Partners All China Bond Fund



NAV per unit : Class A USD Unhedged Acc - USD10.79

: USD20.1 million **Fund size**





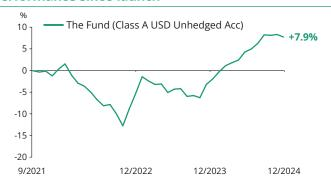
December 2024

- Value Partners All China Bond Fund (the "Fund") primarily invests in fixed income securities issued by any central and/or local governments, government agencies, supra-nationals, banks or companies which are domiciled in the People's Republic of China ("PRC") or which exercise the predominant part of their business or economic activities in the PRC.
- The Fund is subject to concentration risk and emerging market risk as a result of the concentration of its investments in the PRC markets. The Fund may be more volatile than a broadly based fund as it is more susceptible to fluctuation in value resulting from adverse economic or political conditions in the PRC markets.
- The Fund may also invest in PRC interbank bond market and is therefore subject to regulatory risks and various risks such as volatility risk, liquidity risk, settlement and counterparty risk. The relevant rules and regulations on investment in the PRC interbank bond market are subject to change and may adversely impact the Fund.
- The Fund may invest in securities which may be unrated or below investment grade and financial derivative instruments. The Fund is therefore exposed to additional risks, including volatility risk, valuation risk, leverage risk, liquidity risk, correlation risk, counterparty/credit risk, over-the-counter transaction risk and settlement risk.
- In respect of the distribution units for the Fund, the Manager currently intends to make monthly dividend distribution. However, the distribution rate is not guaranteed. Distribution yield is not indicative of the return of the Fund. Distribution may be paid from capital of the Fund. Distribution may be paid from capital of the Fund. Investors should note that where the payment of distributions are paid out of capital, this represents and amounts to a return or withdrawal of part of the amount you originally invested or capital gains attributable to that and may result in an immediate decrease of the net asset value per unit of the Fund.
- You should not make investment decision on the basis of this marketing material alone. Please read the explanatory memorandum for details and risk factors.

Investment objective

The Fund aims is to provide capital appreciation by investing primarily in fixed income securities issued by any central and/or local governments, government agencies, supra-nationals, banks or companies which are domiciled in the People's Republic of China ("PRC"), or which exercise the predominant part of their business or economic activities in the PRC

Performance since launch



Performance update

The Fund (Class A USD Unhedged Acc)
+10.0%
-0.6%
+10.0%
+7.5%
+7.9%
+2.3%

NAVs & Codes

Classes ¹	NAV	ISIN	Bloomberg
Class A AUD Hedged MDis	8.82	HK0000770609	VAACAUD HK
Class A GBP Hedged MDis	8.74	HK0000770682	VAACAGB HK
Class A HKD Unhedged Acc	10.77	HK0000770690	VAACAHK HK
Class A HKD Unhedged MDis	8.93	HK0000770708	VAACBAU HK
Class A RMB (CNH) Hedged MDis	8.78	HK0000770740	VAACARH HK
Class A USD Unhedged Acc	10.79	HK0000770799	VAACUSD HK
Class A USD Unhedged MDis	8.94	HK0000770807	VAACAUS HK

Dividend information - Class MDis 2

Classes ¹	Dividend amount / unit		Ex-dividend date
Class A AUD Hedged MDis	0.0499	6.8%	31-12-2024
Class A GBP Hedged MDis	0.0567	7.8%	31-12-2024
Class A HKD Unhedged MDis	0.0581	7.8%	31-12-2024
Class A RMB (CNH) Hedged MDis	0.0429	5.9%	31-12-2024
Class A USD Unhedged MDis	0.0578	7.8%	31-12-2024

Top holdings 3

Name	Sector ⁴	Country / region	%
China Oil & Gas Group Ltd 4.7% 06/30/2026	Utilities	China/Hong Kong	3.2
China Government Bond 2.75% 02/17/2032	Sovereign	China/Hong Kong	2.9
Melco Resorts Finance Ltd 5.75% 07/21/2028	Consumer services	China/Hong Kong	2.9
Lenovo Group Ltd 6.536% 07/27/2032	Technology hardware & equipment	China/Hong Kong	2.6
Meiji Yasuda Life Insurance Co Ltd 5.8% 09/11/2054	Insurance	Japan	2.5

Portfolio characteristics

	The Fund (Class A USD Unhedged Acc)
Annualized volatility (3 years) 5	6.5%
Weighted modified duration ⁶	3.3 years
Yield to worst 7	8.4%
Number of bond issuers	55

The Fund - Class A USD Unhedged Acc: Monthly performance

Year	Jan	Feb	Mar	Apr	May	Jun	Jul	Aug	Sep	Oct	Nov	Dec	Annual
2021	N/A	-0.3%	+0.2%	-1.1%	+1.6%	+0.4%							
2022	+1.2%	-2.6%	-1.9%	-0.7%	-1.5%	-1.9%	-1.5%	+0.3%	-2.4%	-3.1%	+4.6%	+4.0%	-5.7%
2023	+4.1%	-1.0%	-0.8%	+0.1%	-2.1%	+0.8%	+0.1%	-1.9%	+0.2%	-0.5%	+3.3%	+1.3%	+3.6%
2024	+1.7%	+1.4%	+0.7%	+0.6%	+1.9%	+0.7%	+1.2%	+0.7%	+1.2%	-0.1%	+0.2%	-0.6%	+10.0%

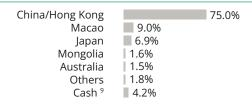
The Fund is one of the eligible collective investment schemes for the purpose of the New Capital Investment Entrant Scheme (New CIES) in Hong Kong with effect from 1 March 2024. Annualized return is calculated from inception based on published NAV.





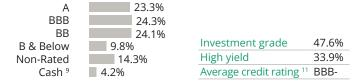


Geographical exposure 8



Sector exposure 4,8

Credit ratings 10



Currency breakdown



Fund facts

Manager & RQFII holder: Value Partners Hong Kong Limited

Base currency:

HSBC Institutional Trust Services (Asia) Limited Trustee: Custodian: The Hongkong and Shanghai Banking Corporation

HSBC Bank (China) Company Limited PRC Custodian:

7 Sep 2021 Launch date:

- Class A AUD Hedged MDis – Class A GBP Hedged MDis - Class A HKD Unhedged Acc - Class A HKD Unhedged MDis - Class A RMB (CNH) Hedged MDis - Class A USD Unhedged Acc - Class A USD Unhedged Mdis

Dealing frequency: Daily

Fee structure & Subscription information

	Class A
Minimum subscription	USD10,000 or equivalent
Minimum subsequent subscription	USD5,000 or equivalent
Subscription fee	Up to 5%
Redemption fee	Nil
Management fee	1.25% p.a.
Performance fee	N/A

Senior investment staff

Co-Chairman & Co-Chief Investment Officer: Cheah Cheng Hye

Co-Chief Investment Officer: Louis So

Senior Investment Directors: Norman Ho, CFA; Renee Hung

Fixed income investment team:

Chief Investment Officer, Fixed Income: Gordon Lp, CFA

Head of Credit Research & Strategy: Anna Ho

Senior Fund Manager: Danielle Li

Key fixed income awards



Top Investment House in G3 Bonds (Asset Managers category) 12

The Asset Benchmark Research Awards 2024



Best Fund Provider - High Yield Bond 13

~ Asian Private Banker Asset Management Awards for Excellence 2021

Top Investment House in Asian G3 Bonds (Asset Managers category) 14

~ The Asset Benchmark Research Awards 2020

CIO of the Year in Asia (Fixed Income) 15 CIO of the Year (Fixed Income, Hong Kong) 15 Winner: Mr. Gordon IP

~ Insight & Mandate, Professional Investment Awards 2020

Source: HSBC Institutional Trust Services (Asia) Limited and Bloomberg, data as at the last valuation date of the month as stated above, unless stated otherwise. Performance is calculated on NAV to NAV in base currency with dividend reinvested and net of fees. Our portfolio disclosure policy can be obtained from the Investment Manager upon request to email fis@up.com.hk.

*© Morningstar 2025. All Rights Reserved. The information contained herein: (1) is proprietary to Morningstar andro its content providers are responsible for any damper of the providers (2) may not be capied of distributed; and (3) is not warranted to be accurate, complete or timely. Neither Morningstar nor its content providers are responsible for any damper or loss of the providers of the continuation of the portfolio of the underlying bonds weighted by reference to the continuation of the continuation of the portfolio of the underlying bond on the continuation of the continuation o