Value Partners Fund Series Value Partners China A-Share Select Fund



NAV per unit: Class A RMB (CNH) - RMB15.17 Fund size : USD29.9 million (RMB216.4 million)





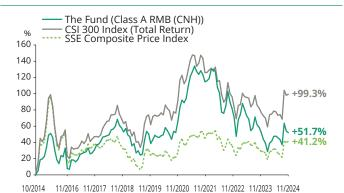
November 2024

- · Value Partners China A-Share Select Fund (The "Fund") invests primarily in RMB-denominated equities in China.
- The Fund is also subject to concentration risk as a result of investing only in China. Adverse developments in such region may affect the value of the underlying securities in which the Fund invests. The value of the Fund can be extremely volatile and could go down substantially within a short period of time. It is possible that the entire value of your investment could be lost.
- The Fund intends to invest predominantly in China A-shares directly, via its Manager's RQFII quota. Investors will be subject to certain risks including repatriation risk, custodial risk, regulatory risk and risks associated with the Manager's RQFII status. In addition, the RQFII policy and rules are relatively new and there may be uncertainty in implementation and such policy and rules are subject to change. All these may adversely impact the Fund.
- The Fund and its primary investments are denominated in RMB. RMB is currently not a freely convertible currency and is subject to foreign exchange control policies, as well as repatriation restrictions imposed by the PRC government. Investors whose base currencies of investments are not in RMB should take into account the potential risk of loss arising from fluctuations in value between such currencies and the RMB.
- The Fund may invest in debt securities including those that are below investment grade/unrated, and may involve greater risks, including credit risk, issuer-specific risk, counterparty risk and sovereign debt risk. The Fund may also invest in derivatives which can involve material risks, e.g. counterparty default risk, insolvency or liquidity risk. All these may expose the Fund to significant losses.
- You should not make investment decision on the basis of this material alone. Please read the explanatory memorandum for details and risk factors.

Investment objective

To achieve long-term capital growth and income appreciation by predominately investing in RMB-denominated equities in the PRC utilizing the Manager's RQFII quota.

Performance since launch



Performance update

	The Fund (Class A RMB (CNH))	(Total Return)	SSE Composite Price Index
Year-to-date	+9.5%	+17.6%	+11.8%
One month	-1.2%	+0.8%	+1.4%
One year	+5.6%	+15.5%	+9.8%
Three years	-34.1%	-12.5%	-6.7%
Five years	+1.8%	+14.8%	+15.8%
Total return since launch	+51.7%	+99.3%	+41.2%
Annualized return since launch ^	+4.2%	+7.1%	+3.5%

NAVs & codes

Classes ¹	NAV	ISIN	Bloomberg
Class A RMB (CNH)	15.17	HK0000220001	VPCAARM HK
Class A USD Unhedged	12.78	HK0000220019	VPCAAUU HK
Class A USD Hedged	13.60	HK0000220027	VPCAAUH HK
Class A HKD Unhedged	12.77	HK0000220035	VPCAAHU HK
Class A HKD Hedged	12.92	HK0000220043	VPCAAHH HK
Class A GBP Unhedged	15.03	HK0000220076	VPCAAGU HK
Class A GBP Hedged	12.02	HK0000220084	VPCAAGH HK
Class A AUD Unhedged	14.12	HK0000220092	VPCAAAU HK
Class A AUD Hedged	12.63	HK0000220100	VPCAAAH HK
Class A CAD Hedged	11.94	HK0000220126	VPCAACH HK
Class A EUR Hedged	11.34	HK0000220068	VPCAAEH HK
Class A NZD Unhedged	13.19	HK0000220134	VPCAANU HK
Class A NZD Hedged	12.90	HK0000220142	VPCAANH HK

The Fund - Class A RMB (CNH): Monthly performance

Year	Jan	Feb	Mar	Apr	May	Jun	Jul	Aug	Sep	Oct	Nov	Dec	Annual
2015	+0.9%	+2.5%	+8.7%	+11.9%	+1.4%	-3.3%	-11.0%	-9.0%	-4.0%	+8.8%	-1.3%	+8.7%	+12.1%
2016	-19.0%	-0.7%	+10.8%	-0.1%	-1.9%	+2.2%	+5.1%	+1.4%	+0.8%	+0.9%	+3.5%	-5.4%	-5.3%
2017	+1.1%	+2.7%	+4.8%	+0.7%	+2.4%	+3.8%	+0.5%	+0.6%	+0.7%	+4.0%	+0.8%	+2.0%	+27.1%
2018	+5.5%	-4.4%	-1.9%	-3.2%	+2.8%	-5.0%	-1.6%	-7.6%	+1.8%	-8.3%	+2.1%	-4.1%	-22.3%
2019	+1.0%	+13.3%	+8.0%	-2.0%	-8.0%	+3.4%	+3.8%	-1.3%	-0.5%	+1.5%	+0.7%	+6.0%	+27.4%
2020	-2.3%	-3.2%	-3.8%	+6.8%	-0.9%	+8.8%	+10.7%	+4.9%	-1.7%	+2.8%	+7.9%	+5.7%	+40.2%
2021	+2.7%	+3.0%	-2.8%	-1.6%	+2.0%	-2.1%	-4.0%	+0.6%	+1.3%	+5.2%	+0.1%	-1.2%	+2.7%
2022	-8.7%	-3.4%	-11.8%	-0.7%	+5.1%	+9.9%	-6.6%	-4.1%	-6.2%	-13.6%	+13.8%	+4.1%	-23.3%
2023	+7.6%	-3.9%	-4.3%	-2.3%	-8.5%	+2.1%	+8.6%	-5.6%	-2.0%	-4.1%	-5.3%	-3.5%	-20.5%
2024 (YTD)	-7.4%	+8.1%	+1.7%	+4.3%	+0.3%	-1.4%	-1.6%	-4.4%	+19.4%	-5.9%	-1.2%		+9.5%

⁴ The Fund is one of the eligible collective investment schemes for the purpose of the New Capital Investment Entrant Scheme (New CIES) in Hong Kong with effect from 1 March 2024.

[^] Annualized return is calculated from inception based on published NAV.

Top holdings

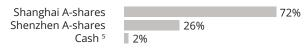
Name	Industry ²	%
China Merchants Bank Co Ltd	Banks	6.0
Contemporary Amperex Technology Co Ltd	Capital goods	5.0
China Galaxy Securities Co Ltd	Diversified financials	4.9
Zhuzhou CRRC Times Electric Co Ltd	Capital goods	4.7
Zhejiang Juhua Co Ltd	Materials	4.5

These securities constitute 25% of the Fund.

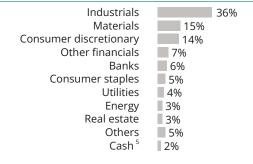
Portfolio characteristics

As at 29 Nov 2024			
Price/earnings ratio 13.7 tim			13.7 times
Price/book ratio			1.6 times
Portfolio yield			3.0%
	The Fund (Class A RMB (CNH))	CSI 300 Index (Total Return)	SSE Composite Price Index
Annualized volatility (3 years) ³	24.4%	21.0%	17.6%

Geographical exposure by listing 4



Sector exposure 4



Fund facts

Manager & RQFII holder: Value Partners Hong Kong Limited

Base currency:

HSBC Institutional Trust Services (Asia) Limited Trustee: Custodian: The Hongkong and Shanghai Banking

Corporation Limited

HSBC Bank (China) Company Limited PRC custodian:

Launch date: 16 Oct 2014 - Class A RMB (CNH)

29 Oct 2014

- Class A USD Unhedged

12 Nov 2014

- Class A AUD/CAD/EUR/HKD/NZD/USD Hedged

13 Nov 2014 - Class A HKD Unhedged 14 Nov 2014 - Class A GBP Hedged 26 Nov 2014

- Class A GBP Unhedged 28 Nov 2014

- Class A AUD Unhedged

16 Jan 2015

– Class A NZD Unhedged

Dealing frequency: Daily

Fee structure & Subscription information

Class A
RMB60,000 or equivalent
RMB30,000 or equivalent
Up to 5%
Nil
1.5% p.a.
15% of profit (High-on-High)

Senior investment staff

Co-Chairman & Co-Chief Investment Officer: Cheah Cheng Hye

Co-Chief Investment Officer: Louis So

Deputy Chief Investment Officer, Equities: Yu Chen Jun Senior Investment Directors: Norman Ho, CFA; Renee Hung Chief Investment Officer, Multi Assets: Kelly Chung, CFA Investment Directors: Lillian Cao; Luo Jing, CFA; Michelle Yu, CFA

Senior Fund Manager: Frank Tsui, CESGA Fund Managers: Wei Ming Ang, CFA; Van Liu

Key corporate awards



Asia ex-Japan Equity House: Best-in-Class 7 Greater China Equity House: Outstanding Achiever 7 ~ Benchmark Fund of the Year Awards 2018, Hong Kong

Offshore China Equity (10-year) 8 Insight & Mandate, Professional Investment Awards 2018

Scan QR code for fund documents9:



Source: Value Partners, HSBC Institutional Trust Services (Asia) Limited, FactSet and Bloomberg, data as at the last valuation date of the month as stated above, unless stated otherwise. Performance is calculated on NAV to NAV in base currency with dividend reinvested and net of fees. All indices are for reference only. Our portfolio disclosure policy can be obtained from the Investment Manager upon request to email fis@vp.com.hk.

Investment Manager upon request to email fis@vp.com.his.

*© Morningstar 2024. All Rights Reserved. The information contained herein: (1) is proprietary to Morningstar and/or its content providers; (2) may not be copied or distributed; and (3) is not warranted to be accurate, complete or timely. Neither Morningstar nor its content providers are responsible for any damages or losses arising from any use of this information. 1. Each hedged share class will hedge the Fund's base currency of denomination on a best efforts basis. However, the volatility of the hedged classes measured in the Fund's base currency may be higher than that of the equivalent class denominated in the Fund's base currency. The hedged classes may be suitable for investors who wish to reduce the impact of changes in exchange rates between their local currency and the Fund's base currency. 2. Classification is based on Global Industry Classification Standard (GICS). 3. Volatility is a measure of the theoretical risk in terms of standard eleviation, based on monthly return over the past 3 years. 4. Exposure refers to net exposure relong exposure in partialities e.g. index futures are calculated based on Pt. Instead of notional exposure. 5. Cash includes receivables and payables (except cash for collaterals and margins). 6. Performance fee will only be charged if the NAV at the end of the financial year or upon realization of units exceeds the "high watermark", which is the all-time year-end high of the Fund's NAV. If in any one year, the Fund suffers a loss, no performance up to 31 Dec 2017. 9. For Hong Kong investors only.

Investors should note investment involves risk. The price of units may go down as well as up and past performance is not indicative of future results. Investors should note investment involves risk. The price of units may go down as well as up and past performance is not indicative of future results. Investors should note investment involves risk. The price of units may go down as well as up and past performance is not indi

Investors should note investment involves risk. The price of units may go down as well as up and past performance is not indicative of future results. Investors should read the explanatory memorandum for details and risk factors in particular those associated with investment in emerging markets. Information herein has been obtained from sources believed to be reliable but Value Partners Hong Kong Limited does not guarantee the accuracy or completeness of the information provided by third parties. Investors should seek advice from a financial adviser before making any investment. In the event that you choose not to do so, you should consider whether the investment selected is suitable for you.

For Singapore investors: The Fund is registered as a restricted foreign scheme in Singapore and will only be distributed to (i) institutional investors and (ii) accredited investors and certain other persons in Singapore in accordance with section 304 and 305 of the Securities and Futures Act. Value Partners Asset Management Singapore Pte Ltd, Singapore Company Registration No. 200808225G. This advertisement has not been reviewed by the Monetary Authority of Singapore.