Value Partners Health Care Fund

A Sub-Fund of Value Partners Ireland Fund ICAV

A UCITS-Compliant Fund¹

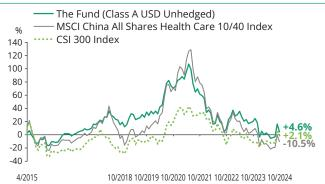
Class A USD Unhedged - USD10.46 NAV per unit: Fund size **USD61.2 million**

CIES Eligible[△]

- Value Partners Health Care Fund (the "Fund") primarily invests in equities and equity-related securities in healthcare companies on a worldwide basis.
- The investments of the Fund are concentrated in the health care sector which are subject to greater influences from government policies and regulations than those of other industries. The value of the Fund may be more volatile than that of a fund having a more diverse portfolio of investments.
- Investing in PRC market exposes the Fund to additional risks including currency repatriation risk, uncertainty of taxation policies and risk associated with StockConnects. The Fund may also expose to RMB currency and conversion risk.
- Investing in small/mid-capitalization securities may have lower liquidity and their prices are more volatile to adverse economic developments.
- The Fund may also invest in derivatives and debt securities that are below investment grade or unrated which can involve material risks, e.g. counterparty default risk, insolvency or liquidity risk, and may expose the Fund to significant losses.
- You should not make investment decision on the basis of this marketing material alone. Please read the prospectus for details and risk factors.
- **Investment objective**

The Fund aims to achieve long-term capital growth by investing primarily in equities and equity related securities in healthcare companies, such as pharmaceuticals, biotechnology, healthcare services and medical technology and supplies, on a worldwide basis.

Performance since launch



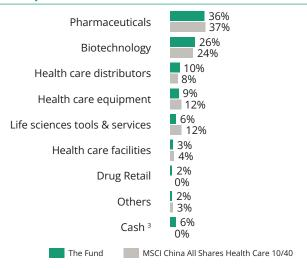
Performance update

	Class A USD Unhedged	MSCI China All Shares Health Care 10/40 Index	CSI 300 Index
Year-to-date	-11.5%	-12.9%	+16.3%
One month	-10.1%	-10.1%	-4.4%
One year	-12.9%	-16.1%	+15.4%
Three years	-35.2%	-49.9%	-23.1%
Five years	-22.1%	-21.0%	+11.0%
Total return since launch	+4.6%	-10.5%	+2.1%
Annualized return since launch ^	+0.5%	-1.1%	+0.2%

Geographical exposure by listing²



Sector exposure ^{2, 4}



The Fund – Class A USD Unhedged: Monthly performance

Jan	Feb	Mar	Apr	Мау	Jun	Jul	Aug	Sep	Oct	Nov	Dec	Annual
N/A	N/A	N/A	+2.5%	+3.6%	-6.2%	-5.3%	-7.5%	+0.3%	+7.5%	-1.7%	+4.1%	-3.7%
-12.9%	-0.1%	+6.7%	-0.1%	-1.1%	+1.1%	+5.5%	+5.6%	+2.3%	-0.2%	+0.0%	-3.4%	+1.9%
+2.3%	+1.6%	+2.0%	+1.3%	+0.8%	+2.7%	-1.6%	+0.7%	+1.5%	+5.9%	-0.7%	+2.7%	+20.8%
+3.1%	-1.9%	+6.0%	-0.6%	+7.6%	-4.9%	-1.5%	-3.1%	-1.0%	-5.7%	+3.2%	-5.7%	-5.4%
+2.9%	+8.1%	+5.9%	-1.1%	-5.9%	+1.4%	+1.1%	+3.7%	-3.2%	+6.3%	-3.8%	+5.0%	+21.0%
-2.9%	+3.2%	-3.1%	+8.1%	+1.7%	+12.7%	+9.2%	+2.4%	-4.6%	-2.0%	+1.8%	+5.1%	+34.4%
+1.0%	+2.1%	-2.1%	+6.4%	+5.7%	-4.0%	-11.3%	-6.7%	+3.0%	-4.7%	-1.4%	-2.4%	-14.8%
-14.0%	+2.8%	-3.6%	-12.5%	+1.0%	+11.4%	-8.0%	-2.8%	-10.5%	+4.4%	+12.8%	+3.7%	-17.8%
+7.4%	-6.3%	+1.5%	+3.9%	-6.5%	-4.9%	+2.1%	-4.9%	+1.3%	+1.4%	+3.7%	-5.1%	-7.4%
-18.3%	+9.1%	-5.0%	+2.7%	-2.4%	-5.7%	+1.2%	+1.1%	+20.1%	-10.1%			-11.5%
	N/A -12.9% +2.3% +3.1% +2.9% -2.9% +1.0% -14.0% +7.4%	N/A N/A -12.9% -0.1% +2.3% +1.6% +3.1% -1.9% +2.9% +8.1% -2.9% +3.2% +1.0% +2.1% -14.0% +2.8% +7.4% -6.3%	N/A N/A N/A -12.9% -0.1% +6.7% +2.3% +1.6% +2.0% +3.1% -1.9% +6.0% +2.9% +8.1% +5.9% -2.9% +3.2% -3.1% +1.0% +2.1% -2.1% -14.0% +2.8% -3.6% +7.4% -6.3% +1.5%	N/A N/A N/A +2.5% -12.9% -0.1% +6.7% -0.1% +2.3% +1.6% +2.0% +1.3% +3.1% -1.9% +6.0% -0.6% +2.9% +8.1% +5.9% -1.1% -2.9% +3.2% -3.1% +8.1% +1.0% +2.1% -2.1% +6.4% -14.0% +2.8% -3.6% -12.5% +7.4% -6.3% +1.5% +3.9%	N/A N/A N/A +2.5% +3.6% -12.9% -0.1% +6.7% -0.1% -1.1% +2.3% +1.6% +2.0% +1.3% +0.8% +3.1% -1.9% +6.0% -0.6% +7.6% +2.9% +8.1% +5.9% -1.1% -5.9% -2.9% +3.2% -3.1% +8.1% +1.7% +1.0% +2.1% -2.1% +6.4% +5.7% -14.0% +2.8% -3.6% -12.5% +1.0% +7.4% -6.3% +1.5% +3.9% -6.5%	$ \begin{array}{c ccccccccccccccccccccccccccccccccccc$						

A The Fund is one of the eligible collective investment schemes for the purpose of the New Capital Investment Entrant Scheme (New CIES) in Hong Kong with effect from 1 March 2024. Annualized return is calculated from inception based on published NAV. Performance is calculated on NAV to NAV in base currency with dividend reinvested and net of fees. All indices are for reference only. Past Performance is not a guide to future performance and may not be repeated. The value of investments to rise or fall. The on-going charges are the fees the Fund charges to investors to cover the costs of running the Fund. Additional costs, including transaction fees, will also be incurred. These costs are paid out by the Fund, which will impact on the overall return of the Fund.

43rd Floor, The Center, 99 Queen's Road Central, Hong Kong | www.valuepartners-group.com Hotline: Hong Kong (852) 2143 0688 | Singapore (65) 6718 0380 | Email: fis@vp.com.hk





October 2024

Top holdings

Name	Industry ⁴	%
Shenzhen Mindray Bio-Medical Electronics Co Ltd	Health care equipment	8.6
Jiangsu Hengrui Pharmaceuticals Co Ltd	Pharmaceuticals	7.7
BeiGene Ltd	Biotechnology	7.2
Akeso Inc	Biotechnology	6.0
The United Laboratories International Holdings Ltd	Pharmaceuticals	4.3
Sino Biopharmaceutical Ltd	Pharmaceuticals	4.1
Beijing Tiantan Biological Products Corp Ltd	Biotechnology	3.8
Beijing Tong Ren Tang Chinese Medicine Co Ltd	Pharmaceuticals	3.4
CSPC Pharmaceutical Group Ltd	Pharmaceuticals	3.4
Sinopharm Group Co Ltd	Health care distributors	3.3

These securities constitute 52% of the Fund.

Portfolio characteristics

Price/earnings ratio			13.2 times
Price/book ratio			2.0 times
Portfolio yield			2.0%
	Class A USD Unhedged	MSCI China All Shares Health Care 10/40 Index	CSI 300 Index
Annualized volatility (3 years) ⁵	26.9%	29.9%	24.2%

NAVs & codes

Classes	NAV	ISIN	Bloomberg
Class A USD Unhedged	10.46	IE00BSM8VZ90	VPHCUAU ID
Class A HKD Unhedged	10.18	IE00BSM8VQ00	VPHCUAH ID
Class A SGD Unhedged	7.41	IE00BSM8VV52	VPHCUAS ID
Class A RMB Unhedged	5.96	IE00BSM8VR17	VPHCUAR ID
Class A SGD Hedged	5.12	IE00BSM8VW69	VPHCHAS ID
Class RDR USD Unhedged	8.71	IE00065ER415	VPHCRDH ID

Fund facts

Carne Global Fund Managers (Ireland) Limited Manager: Investment manager: Value Partners Hong Kong Limited Base currency: USD 8 Apr 2015 Launch date: – Class A USD Unhedged 9 Apr 2015 – Class A HKD Unhedged 20 Jun 2018 – Class A SGD Unhedged 17 Jun 2021 – Class A RMB Unhedged – Class A SGD Hedged 4 Aug 2023 – Class RDR USD Unhedged Dealing frequency: Daily, Cutoff time 11:59am Irish time Depositary: HSBC Continental Europe

Fee structure & Subscription information

	Class A	Class RDR ⁶		
	USD10,000 /			
	HKD80,000 /			
Minimum subscription:	SGD10,000 /	USD10,000		
·	EUR10,000 /			
	RMB60,000			
Initial subscription fee:	Up to 5% of issue price			
Management fee:	1.5% p.a.	0.75% p.a.		
Redemption fee:	Currently nil			

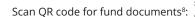
Senior investment staff

Co-Chairman & Co-Chief Investment Officer: Cheah Cheng Hye Co-Chief Investment Officer: Louis So Deputy Chief Investment Officer, Equities: Yu Chen Jun Senior Investment Directors: Norman Ho, CFA; Renee Hung Chief Investment Officer, Multi Assets: Kelly Chung, CFA Investment Directors: Lillian Cao; Luo Jing, CFA; Michelle Yu, CFA Senior Fund Manager: Frank Tsui, CESGA Fund Managers: Wei Ming Ang, CFA; Van Liu

Key fund award



House Awards - Healthcare Sector Equity (Best-in-class)⁷ Benchmark Fund of the Year Awards 2021





Source: Value Partners, HSBC Institutional Trust Services (Ireland) DAC, FactSet and Bloomberg, data as at the last valuation date of the month as stated above. This is a marketing communication. It is intended for and will be only distributed to persons resident in jurisdictions where such distribution or availability would not be contrary to local laws or regulations. This document does not constitute an offer to anyone, or a solicitation by anyone, to subscribe for shares of Value Partners Ireland Fund ICAV. Nothing in this document should be construed as advice and is therefore not a recommendation to buy or self shares of the Fund can only be made on the basis of its latest Key Investor Information Document, prospectus and supplement together with the latest audited annual report (and subsequent unaudited semi-annual report, if published), copies of which can be obtained, free of charge, from https://www.valuepartners.group.com/en/, your financial doliser or your regional contact. An investment in the Fund entails risks, which are fully described in the prospectus. The decision to invest in the Fund must take into account all the characteristics or objectives of the Fund as described in its prospectus/supplement. Our portfolio disclosure policy can be obtained from the Investment Manager upon request to email fis@wp.com.hk. A summary of investor rights can be found here: Carne-Group-Summary-of-Investor-Rights-1.pdf (armergoup.com). 1. Value Partners Health Care Fund is a sub-fund of Value Partners Ireland Fund ICAV (formerly Value Partners Ireland Fund ICA), is an umbrella scheme with segregated liability between sub-funds authorised by the Central Bank of Ireland ("Central Bank") as an undertaking for collective investment in transferable securicies pursuant to the European Communities (Undertakings for Collective investment Merciss and payables) Resultation and prostores. 3. Cash includes receivables encycles and payables (except can be cosh for collaterals and margins). A Classification is based

Master+SG 202410