Value Partners Classic Fund

NAV per unit: Class A USD - USD331.71 | Class B USD - USD144.07 | Class C USD - USD18.02

: USD827.5 million **Fund size**







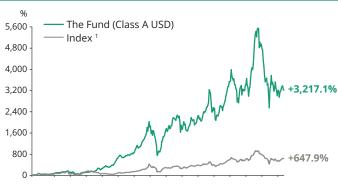
August 2024

- Value Partners Classic Fund (The "Fund") primarily invests in markets of the Asia-Pacific region, with a Greater China focus.
- The Fund invests in China-related companies and emerging markets which involve certain risks not typically associated with investment in more developed markets, such as greater political, tax, economic, foreign exchange, liquidity and regulatory risks.
- The Fund is also subject to concentration risk due to its concentration in Asia-Pacific region, particularly China-related companies. The value of the Fund can be extremely volatile and could go down substantially within a short period of time. It is possible that the entire value of your investment could be lost.
- The Fund may also invest in derivatives which can involve material risks, e.g. counterparty default risk, insolvency or liquidity risk, and may expose the Fund to significant losses.
- In respect of the distribution units for the Fund, the Manager currently intends to make monthly dividend distribution. However, the distribution rate is not guaranteed. Distribution yield is not indicative of the return of the Fund. Distribution may be paid from capital of the Fund. Investors should note that where the payment of distributions are paid out of capital, this represents and amounts to a return or withdrawal of part of the amount you originally invested or capital gains attributable to that and may result in an immediate decrease in the value of units.
- You should not make investment decision on the basis of this material alone. Please read the explanatory memorandum for details and risk factors.

Investment objective

The Fund aims to achieve consistent superior returns through an investment discipline that places emphasis on the fundamental value of potential investments, which the Manager believes are being traded at deep discounts to their intrinsic values. The Fund will concentrate on investing in the markets of the Asia Pacific region (particularly in Greater China region) but without fixed geographical, sectoral or industry weightings.

Performance since launch



1993 1996 1998 2000 2002 2004 2006 2008 2010 2012 2014 2016 2018 2020 2022 2024

Performance update

	USD Class A	USD	USD	Index 1
Year-to-date	+0.6%	+0.3%	+0.3%	+11.5%
One month	-0.6%	-0.7%	-0.7%	+2.4%
One year	-2.5%	-3.0%	-3.0%	+11.0%
Three years	-35.2%	-36.2%	-36.2%	-20.0%
Five years	+0.9%	-1.4%	-1.7%	+14.6%
Total return since launch	+3,217.1%	+1,340.7%	+80.2%	+647.9%
Annualized return since launch ^	+11.8%	+9.9%	+4.0%	+6.6%

NAVs & codes

Classes ²	NAV	ISIN	Bloomberg
Class A USD	331.71	HK0000264868	VLPARAI HK
Class B USD	144.07	HK0000264876	VLPARBI HK
Class C USD	18.02	HK0000264884	VLPARCI HK
Class C HKD ³	140.4704	HK0000264884	VLPARCI HK
Class C RMB	13.16	HK0000264926	VLCHCRM HK
Class C AUD Hedged	12.83	HK0000264892	VLCHAUD HK
Class C CAD Hedged	13.38	HK0000264900	VLCHCAD HK
Class C HKD Hedged	11.62	HK0000264934	VLCHCHH HK
Class C NZD Hedged	13.76	HK0000264918	VLCHNZD HK
Class C RMB Hedged	12.01	HK0000264942	VLCHCRH HK
Class C USD MDis	7.13	HK0000360880	VLCCMDU HK
Class C HKD MDis	7.11	HK0000360898	VLCCMDH HK
Class C RMB MDis	7.53	HK0000362241	VLCCMDR HK
Class C RMB Hedged MDis	6.71	HK0000362258	VLCCMRH HK

Dividend information - Class C MDis 4

Classes ²	Dividend per unit	Annualized yield	Ex-dividend date
Class C USD MDis	0.0196	3.3%	30-8-2024
Class C HKD MDis	0.0194	3.3%	30-8-2024
Class C RMB MDis	0.0209	3.3%	30-8-2024
Class C RMB Hedged MDis	0.0063	1.1%	30-8-2024

The Fund - Class A USD: Monthly performance

Year	Jan	Feb	Mar	Apr	May	Jun	Jul	Aug	Sep	Oct	Nov	Dec	Annual
2015	+0.3%	+2.4%	+3.7%	+17.1%	-1.5%	-3.5%	-11.0%	-11.6%	+0.2%	+6.5%	-3.8%	+2.9%	-1.5%
2016	-15.9%	-1.5%	+8.7%	+0.2%	-1.4%	+2.4%	+5.0%	+7.4%	+1.4%	-1.8%	-0.2%	-5.0%	-3.2%
2017	+6.1%	+1.9%	+3.7%	+2.6%	+5.7%	+3.0%	+4.5%	+3.5%	+0.3%	+4.9%	-0.1%	+1.8%	+44.9%
2018	+10.8%	-5.7%	-2.5%	-1.8%	+1.5%	-5.8%	-0.2%	-4.4%	-1.1%	-13.7%	+4.8%	-5.8%	-23.1%
2019	+10.6%	+7.2%	+2.4%	+1.5%	-10.3%	+7.1%	-0.5%	-1.5%	+0.3%	+5.5%	+1.4%	+6.4%	+32.4%
2020	-7.3%	-1.3%	-10.0%	+8.2%	+2.4%	+9.9%	+6.9%	+3.4%	-1.7%	+4.4%	+10.2%	+9.7%	+37.6%
2021	+4.9%	+2.1%	-3.7%	+5.1%	+1.0%	-0.3%	-12.7%	+4.1%	-3.0%	+1.6%	-3.2%	-1.3%	-6.6%
2022	-8.3%	-4.9%	-8.9%	-5.4%	+1.7%	+2.3%	-7.0%	+1.3%	-12.2%	-15.0%	+26.0%	+3.9%	-28.1%
2023	+11.5%	-8.5%	+1.9%	-3.8%	-5.7%	+3.2%	+7.2%	-6.1%	-3.9%	-5.2%	+6.8%	-0.4%	-5.0%
2024 (YTD)	-7.5%	+6.2%	+1.2%	+2.8%	+2.5%	+0.6%	-3.9%	-0.6%					+0.6%

The Fund is one of the eligible collective investment schemes for the purpose of the New Capital Investment Entrant Scheme (New CIES) in Hong Kong with effect from 1 March 2024.



Annualized return is calculated from inception based on published NAV.

Top holdings

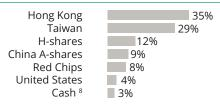
-		
Name	Industry ⁵	% ⁶
Tencent Holdings Ltd	Media & entertainment	9.7
Taiwan Semiconductor Manufacturing Co Ltd	Semiconductors & semiconductor equipment	9.5
Meituan	Consumer services	6.3
Xiaomi Corp	Technology, hardware & equipment	5.9
PDD Holdings Inc	Retailing	3.0
SIIC Environment Holdings Ltd	Utilities	2.7
AIA Group Ltd	Insurance	2.5
Gigabyte Technology Co Ltd	Technology, hardware & equipment	2.5
Techtronic Industries Co Ltd	Capital goods	2.5
China Merchants Bank Co Ltd	Banks	2.1

These securities constitute 47% of the Fund.

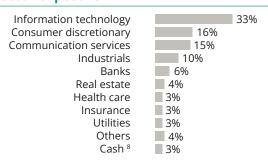
Portfolio characteristics

As at 30 Aug 2024				
Price/earnings ratio			12.9	times
Price/book ratio			1.7 t	imes
Portfolio yield			2.6	5%
	Class A USD	Class B USD	Class C USD	Index ¹
Annualized volatility (3 years) 7	25.4%	25.4%	25.4%	24.9%

Geographical exposure by listing 6



Sector exposure 5, 6



Fund facts

Manager: Base currency: Trustee and Custodia Launch date:	Value Partners Hong Kong Limited USD n: HSBC Institutional Trust Services (Asia) Limited 1 Apr 1993 - Class A USD 15 May 1996 - Class B USD 15 Oct 2009 - Class C USD 17 Mar 2014 - Class C AUD/CAD/NZD Hedged 28 Oct 2015 - Class C RMB Hedged 30 Now 2015
	28 Oct 2015
	30 Nov 2015 – Class C HKD Hedged
	1 Dec 2015 - Class C RMB 16 Oct 2017
Dealing frequency:	- Class C USD/HKD/RMB/RMB Hedged MDis Daily redemption (Class A & B)

Dealing frequency:

Daily dealing (Class C)

Class A, B and C are invested in the same fund, Class A and B were no longer issued from 12 Apr 2002 and 15 Oct 2009 respectively. Only Class C is currently available.

Fee structure & Subscription information

	Class A	Class B	Class C		
Minimum subscription	Closed	Closed	USD10,000 or equivalent		
Minimum subsequent subscription	Nil	Nil	USD5,000 or equivalent		
Subscription fee	Closed	Closed	up to 5%		
Management fee	0.75% p.a.	1.25% p.a.	1.25% p.a.		
Performance fee 9	15% of profit (High-on-high principle)				
Redemption fee	Nil				

Senior investment staff

Co-Chairman & Co-Chief Investment Officer: Cheah Cheng Hye Co-Chief Investment Officer: Louis So

Deputy Chief Investment Officer, Equities: Yu Chen Jun

Senior Investment Directors: Norman Ho, cfa, Renee Hung Chief Investment Officer, Multi Assets: Kelly Chung, CFA Investment Directors: Lillian Cao; Luo Jing, CFA; Michelle Yu, CFA

Senior Fund Manager: Frank Tsui, CESGA Fund Managers: Wei Ming Ang, CFA; Van Liu

Key fund and corporate awards



Golden Bull Overseas China Equity Fund (1-Year) 10 ~ China Securities Journal, The Overseas Fund Golden Bull Fund Awards 2020 & 2021

Asia ex-Japan Equity House: Best-in-Class 11 Greater China Equity House: Outstanding Achiever 11 ~ Benchmark Fund of the Year Awards 2018, Hong Kong

Offshore China Equity (10-year) ¹² ~ Insight & Mandate, Professional Investment Awards 2018

Scan QR code¹³:



Fund documents

Fund

回数回

商為

Source: Value Partners, HSBC Institutional Trust Services (Asia) Limited, FactSet and Bloomberg, data as at the last valuation date of the month as stated above, unless stated otherwise. Performance calculated on NAV to NAV in base currency with dividend reinvested and net of fees. All indices are for reference only. Our portfolio disclosure policy can be obtained from the Investment Manager upon requesting the contract of the month of the contract of the month as stated above, unless stated otherwise. Performance only. Our portfolio disclosure policy can be obtained from the Investment Manager upon requesting the contract of the month as stated above, unless stated otherwise. Performance only on the contract of the month as stated above, unless stated otherwise. Performance of the month as stated above, unless stated otherwise. Performance of the month as stated above, unless stated otherwise. Performance of the month as stated above, unless stated otherwise. Performance of the month as stated above, unless stated otherwise. Performance of the month as stated above, and the performance of the month as stated above.

Source: Value Partners, HSBC Institutional Trust Services (Asia) Limited, FactSet and Bloomberg, data as at the last valuation date of the month as stated above, unless stated otherwise. Performance is calculated an NAV to NAV in base currency with dividend reinvested and net of fees. All indices are for reference only. Our portfolio disclosure policy can be obtained from the investment Manager upon request to email fise/gen. The high mation contained herein: (1) is propriatory to Marningstar (2) and not be conject or distribution and the content providers; (2) may not be conject or distribution contained herein: (1) is propriatory to Marningstar (2) and the content providers; (2) may not be conject or distribution providers are responsible for any damages or losses arising from any use of this information. It allows the content providers; (2) may not be conject or distribution of the content providers; (2) may not be conject or distribution of the content providers; (2) may not be conject or distribution of the content providers; (2) may not be conject or distribution of the content providers; (2) may not be conject or distribution or the content providers; (2) may not be cont